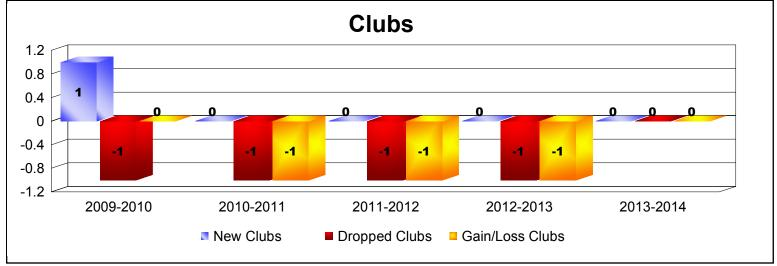
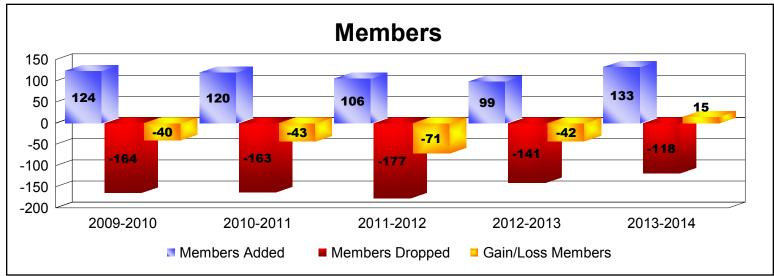
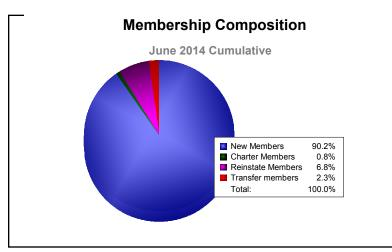
District 3 K

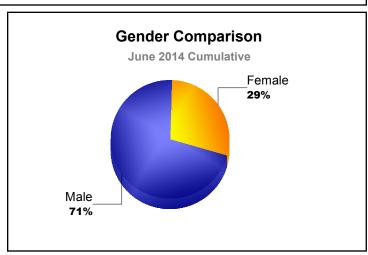
As of June 2014 Cumulative

Year	New Clubs	Dropped Clubs	Gain/ Loss Clubs	New Members	Charter Members	Reinstate Members	Transfer Members	Total Member Added	Total Members Dropped	Gain/ Loss Members
2009-2010	1	-1	0	91	28	3	2	124	-164	-40
2010-2011	0	-1	-1	102	5	10	3	120	-163	-43
2011-2012	0	-1	-1	98	0	4	4	106	-177	-71
2012-2013	0	-1	-1	90	0	4	5	99	-141	-42
2013-2014	0	0	0	120	1	9	3	133	-118	15
Average	0	-1	-1	100	7	6	3	116	-153	-36









MBR0065 Page 1 of 1 9/2/2014 12:31:54PM